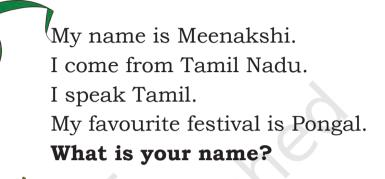
Chapter 2





We are all Indians





I am Ramu.

I come from Gujarat.

I speak Gujarati.

I like to dance the Garba.

I am seven years old.

How old are you?







My name is Gulabo.

I come from Rajasthan.

I like wearing colourful clothes.

I enjoy seeing puppet shows.


I travel by camel.

How do you travel?

I am Badal.
I come from Bengal.
I speak Bengali.
I like painting and music.
I study at Santiniketan.
Where do you study?







I am Surinder.
I come from Punjab.
I speak Punjabi.
My neighbour Mallika
likes to do Bhangra.

Which dance do you like?

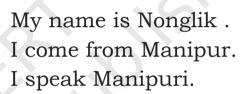


anywhere?



I am Neerja. I come from Uttar Pradesh. I have seen the Taj Mahal.

Have you seen any monument?



What language do you speak?

My name is Kamala.
I come from Karnataka.
I speak Kannada.
I play the Mridang.

Do you play any musical instrument?





Bharti is my name.

I come from Andhra Pradesh.

I speak Telugu.

During my summer holidays

I go to Kashmir

and stay with my friends

Salma and Suresh.

Where do you go for your holidays?



We are two sisters.


We belong to Odisha.


We speak Odia.

We decorate our walls and floors.

Do you have a sister or a brother?







Note to the teacher

• Pause after each paragraph to allow learners to fill in the blanks.

Help learners notice that answers are different, yet all are correct.



A. What do you say when:

- 1. You want to enter the classroom.
- 2. You want to visit the washroom.
- 3. You want to borrow a book from your friend.
- 4. You hurt someone by mistake.
- 5. You need a pencil and your friend gives you a pencil.
- B. Choose a partner. Ask one another the following questions and reply accordingly.
 - 6. What language do you speak?
 - 7. Can you speak more than one language?
 - 8. Which is your favourite dish?
 - 9. Which is your favourite tree?




Note to the teacher

- You may give extra prompts for the questions wherever required or intervene with a positive note. If at times children answer in their mother tongue accept it, but help them out to give response in English.
- Let children come to know that they can speak more than one language (even if it is only a few words or sentences).







A. Draw one thing that you like the most in your home.



















Frame sentences using the above set of words. One has been done for you.

It was a bright sunny day. My brother went to buy bread. He crossed
5
the bridge to reach the shop.
me briage to reach me snop.

Note to the teacher

• The school may invite a local folk musician to sing or play a musical instrument for the children. Children may learn a simple song. They may also interact with the musician and touch musical instrument.






A.	Discuss with your teacher and answer the following
	questions.

1.	What do we call the people who live in India?
2.	Name the festival of colours.
3.	Which festival do you like the most? Why?

B. Rearrange the jumbled letters. The answers will be the names of languages.

1.	. INHDI	
2.	. GNIELHS	
3.	. RUUD	
4.	. ELUTGU	



C. Join the given sentences using 'but'.

For example:

Sentence 1: I like to eat mangoes.

Sentence 2: I don't like to eat apples.

I like to eat mangoes but I don't like to eat apples.

Now write answers for the given sentences in the same way.

Sentence 1: I like milk.

Sentence 2: I don't like tea.

Sentence 1: My grandfather is old.

Sentence 2: He is strong.

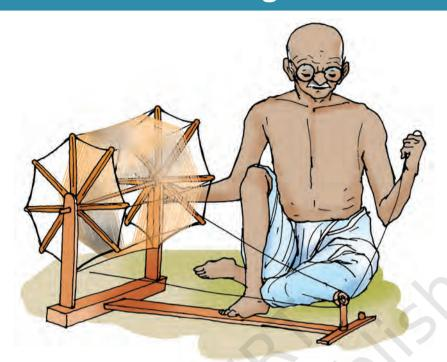
Sentence 1: I wanted to go out.

Sentence 2: I was too tired.

Note to the teacher

• Provide regular and frequent practice of the above sentence structure.

Something New



Scene: A classroom setting. Students of Class 2 enter the

classroom. There is an unfamiliar object on the

teacher's table. Everyone is curious.

Anshika: Hey! Look at this! (pointing at the object)

Zoya: Does it belong to our teacher?

Rohan: But what is it?

Tejas: It looks like a bicycle to me but it has only one

wheel.

Bhavya: And it has no handle.

Pamyo: There are no pedals as well.

Simran: And it is made of wood.

Bhavya: Why is there a thread on it?

Zoya: I do not know. Maybe we should ask the teacher.



They go round the table.

They start looking at the object from all sides.

Teacher enters.

Everyone: Namaste, Teacher.

Pamyo: (pointing to the object) Ma'am, what is this?

Teacher (smilingly): Do you know about Mahatma Gandhi?

Do you know who he was?

Zoya: Ma'am, Mahatma Gandhi is the Father of the

nation.

Teacher: Right! Gandhiji led the Indian Freedom movement.

Anshika: Gandhiji also gave the message of non-violence

and peaceful existence.

Simran (pointing to the object on the table): But what

about that?

Teacher (pointing to the object on the table): This object

was very dear to Mahatma Gandhi. It is called the

'Charkha' or 'Spinning wheel'.

Rohan: What is it used for, ma'am?

Teacher: Mahatma Gandhi used it to spin thread. (The

teacher takes out handkerchief and shows it to the children) This is made of the thread that is spun on *charkha*. Mahatma Gandhi wanted to promote local handicrafts and used the *charkha*

as a symbol for self-reliance and independence.


Today, a guest will join us.

He will show you how to spin the charkha.

All children clap with joy.



Match the fruits to the tree they grow on.



Note to the teacher

• Talk about Vanmahotsav and any local festival that focuses on conservation of trees.

Phool Dei Festival

This is a festival of flowers.

This festival marks the beginning of Spring.

Children collect different kinds of flowers. They go to the houses near their home.

They offer flowers to the elders.



Sometimes they keep the flowers on the doorstep. The elders give them rice and jaggery.

Sharad Poornima

Sharad Poornima is celebrated on a full moon night.

It is celebrated in the month of Ashvin (September-October). The weather is generally pleasant. Sharad Poornima marks the ending of the monsoon season.



Aadi Perukku

Aadi Perukku is a Tamil monsoon festival.

It is celebrated in the *Aadi* month (July-August)
People worship the river Cauvery.
Farmers pray for a good harvest.



Pang Lhabsol

Pang Lhabsol is a festival of Sikkim.

This festival is celebrated in the month of August or September. Mt Kanchenjunga is worshipped on this day.

Mt Kanchenjunga is considered as a protector by the worshippers.

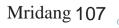
People dance and celebrate.

The sun is the source of energy on the earth. Do you know any festival that respects the sun?



Note to the teacher

- Let children know of any festival that shows respect to the sun.
- At the eve of any local festival, explain to children the significance of the festival.



Project work

A. Ask your parents or grandparents or your relatives about a folk song or local song that they used to sing in their village. Ask them when they used to sing it. Also learn the song in your mother tongue and then sing it in the class. Present it in the following format.



Format for presentation

1.	My name	is	
	3		

2.	My parents or grandparents belong to
	(name of the village or state)

3.	My mother tongue is	
	J	

4.	The main idea of my song is
	Then sing the song.

Note to the teacher

- Help children with the presentation.
- Help children notice the diversity of languages in the classroom.





